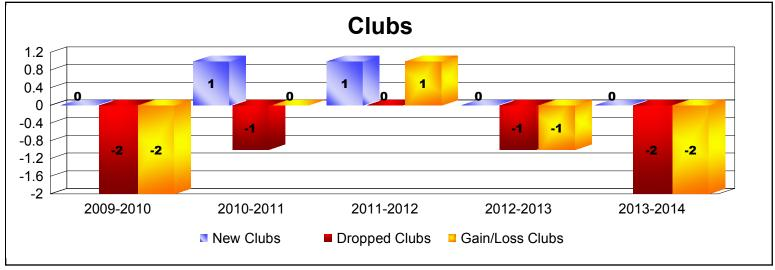
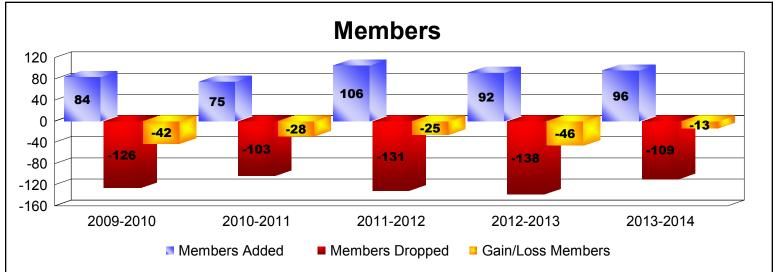
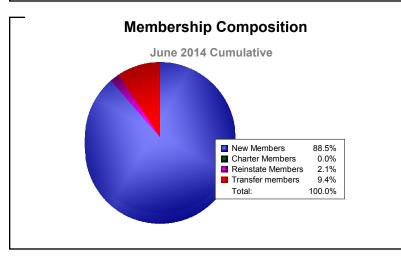
District 13 C

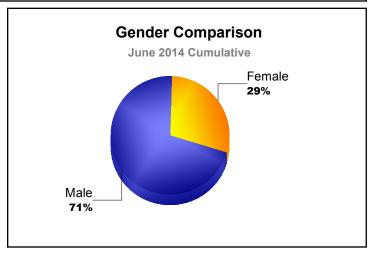
As of June 2014 Cumulative

Year	New Clubs	Dropped Clubs	Gain/ Loss Clubs	New Members	Charter Members	Reinstate Members	Transfer Members	Total Member Added	Total Members Dropped	Gain/ Loss Members
2009-2010	0	-2	-2	60	0	7	17	84	-126	-42
2010-2011	1	-1	0	47	20	4	4	75	-103	-28
2011-2012	1	0	1	68	28	3	7	106	-131	-25
2012-2013	0	-1	-1	67	0	16	9	92	-138	-46
2013-2014	0	-2	-2	85	0	2	9	96	-109	-13
Average	0	-1	-1	65	10	6	9	91	-121	-31









MBR0065 Page 1 of 1 9/2/2014 12:32:04PM